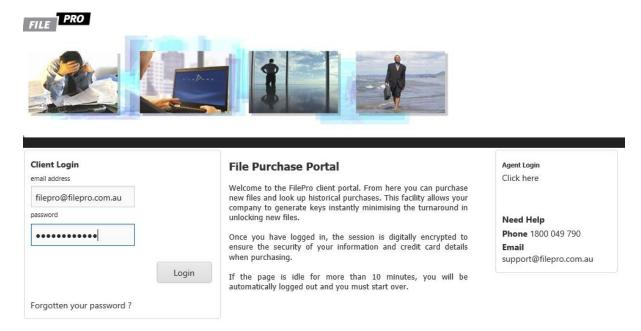
Filepro Electronic File Purchase System (EFPS)

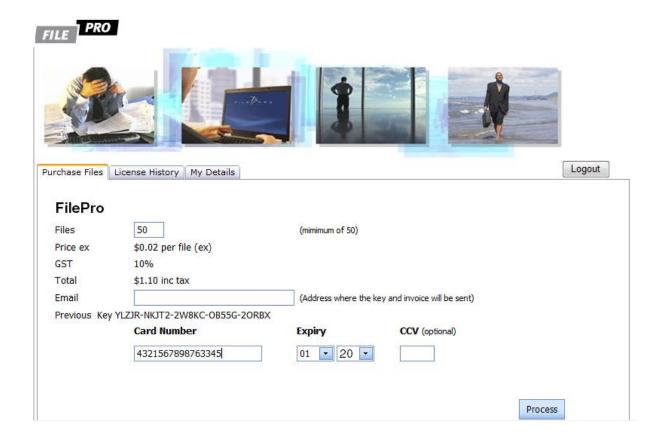
To purchase files electronically from your web browser go to: files.filepro.com.au

The following login screen will load:



Enter your nominated email address and password;

The following order screen will load:

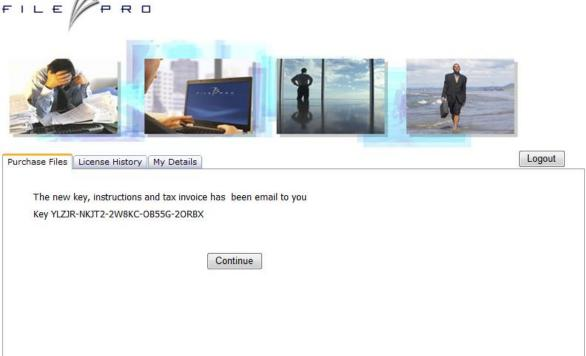


Enter the quantity of files required and your credit/debit card details. Change the return email address if you require the confirmation email to be sent to an alternative recipient.

Click on 'Process' and allow the order to go through, this may take a few minutes.

The following screen will load showing the new serial key. You can copy and paste this into the update serial key screen in Filepro, or you can wait for your confirmation email which should only take a few moments.





At this point you can logout; the following email will arrive shortly and you can process your update as per usual. It will also have your tax invoice attached, a sample of which appears below.

Please retain this for your records as it contains the references required in the event we have an issue with SecurePay.



Please find attached your invoice for the files you have purchased.

Your new Filepro Serial key is PCENO-YMJT1-ZJC55-8EBE2-SJ2XB

To implement the code

- Copy the code from this email
- Go to System and select 'Buy/Distribute Files'
- Click on the 'Add' button at the bottom
- Click on the 'Update Serial' button
- Paste the new code
- Type in '50' as the number of files purchased
- Click on OK

You should get the message 'Update Successful' and you have another 50 files available

Regards

Filepro Support



Filepro

Tax Invoice

13/08/2018

Phone 1800 049 790 ABN 99 999 999 999

Address 2 Queensgate Drive Canning Vale WA 6155

Postal 2 Queensgate Drive Canning Vale WA 6155 Email support@filepro.com.au

Invoice 1529

QtyDescriptionPriceCost50Filepro Files\$28.75\$1437.50

GST \$143.75 Total \$1581.25

Paid via online credit card gateway reference number